# Premium Composite Door Collection










**Thermal Efficiency** Introduction 4 - 27 **Signature Doors** nxt-gen Craftsman 14 - 15 Cottage Doors 16 - 23 28 - 29 **Solid Doors** 30 - 51 **Contemporary Doors** 52 - 53 **Colour Range** 54 - 55 Hardware 56 **Customer Care Guide** 



## Contents Looking after our world and your wallet...

The rising cost of energy bills and the impact on the environment means we all want to keep our consumption to a minimum. By choosing our thermally efficient products you can keep the warmth in and the cold out.



more thermally efficient than a 48mm solid timber core composite door more thermally efficient than a 44mm 17% more thermally efficient than a traditional timber panelled door

Doors were tested at the University of Salford's Energy House. This represents a typical Salford 1919 terraced house and its construction represents 21% of the UK's current housing stock. The house has been reconstructed in a fully environmentally controllable chamber, in which climatic conditions can be maintained, varied, repeated and patterns monitored. For the test, the inside temperature of the Energy House was 25°C with an exterior temperature of 5°C. All energy ratings are indicative only.

## High security, energy efficient, composite entrance doors brought to you by Royale

### Quality you expect

We have the best product in the market by far. Our superior doors have a high impact resistant skin with a beautiful woodgrain finish which gives a Royale GRP composite door an authentic and premium aesthetic.

#### Foam filled core

The rising cost of energy bills and the impact on the environment means we all want to keep our consumption to a minimum. See previous page.

### Water-resistant composites

Thanks to the water-resistant polymer composite rails, our doors will help keep water absorption away, this helps prevent a bowed door that could happen with solid timber core composite doors on the market.

#### Reinforced core

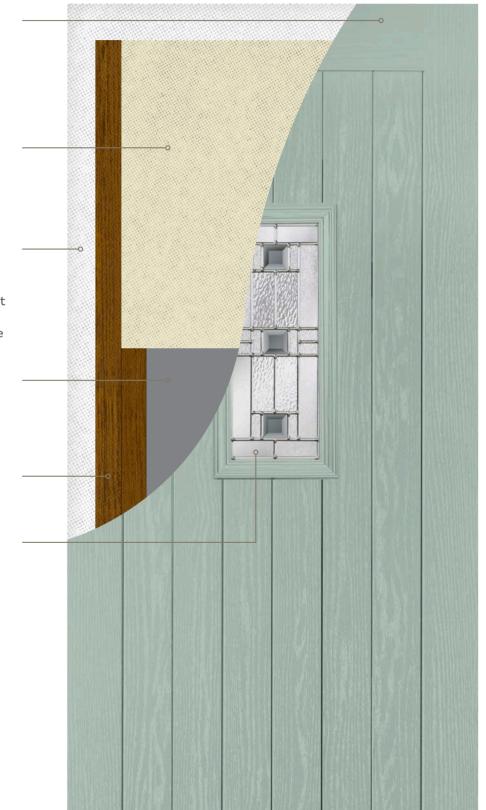
The reinforced central board gives you extra reassurance that your Distinction door is both solid and secure.

#### **Engineered wood**

For improved stability.

### **Decorative glass**

Triple glazed and laminated as standard for extra security and peace of mind.





"A versatile door design, and our most popular for obvious reasons"

### Pinhal

Pinhal Arch (with Satin Glass)



### **★INDICATIVE U-VALUE**

Pinhal: 1.30 Pinhal Arch: 1.30 Pinhal Brow: 1.30

**Indicative U-Value depends** on specification, see page 55.







**Pinhal** 







## Choose your colour & glass style Visit door-designer.co.uk/royale-collection

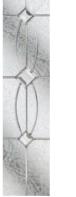
Duck Egg






Andorra

Monza





Palma







Zinc or Brass Caming.





Satin


**Trieste** 



"A simple design with a large, single panel of glass. Ideal to let the light flood in"

### San Lorenzo

San Lorenzo (Grid with Satin Glass)




### **★ INDICATIVE U-VALUE ★**

San Lorenzo: 1.40 San Lorenzo Grid: 1.40

Indicative U-Value depends on specification, see page 55.







San Lorenzo

**Distinction Chartwell** 



**Distinction Grey** 

San Lorenzo



Green

### Choose your colour & glass style Visit door-designer.co.uk/royale-collection

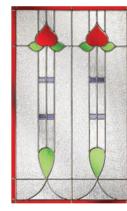
**Colour palette on page 53** 



Andorra



Aspen



**Edwardian** 



Kara Zinc or Brass Caming.



Lunna











**Trieste** 



"Much like the San Lorenzo the Laguna lets light flood in but gives a softer feel with a curved arch"

## Laguna

Laguna (Grid with Satin Glass)



### **★INDICATIVE U-VALUE**

**Laguna: 1.40** Laguna Grid: 1.40

Indicative U-Value depends on specification, see page 55.











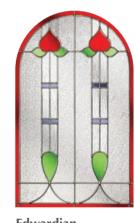
Choose your colour & glass style Visit door-designer.co.uk/royale-collection

**Colour palette on page 53** 



Andorra







**Edwardian** 

Kara Zinc or Brass Caming.

Lunna











**Trieste** 



"A design classic in every way."

### Penina

Penina 1 (with Satin Glass)



### **★INDICATIVE U-VALUE**

Penina 1: 1.10 Penina Grid: 1.10 Penina 3: 1.30

Indicative U-Value depends on specification, see page 55.







Penina 3

White



Colza Yellow



**Ruby Red** 

**Distinction Buckingham** 

## Choose your colour & glass style

Visit door-designer.co.uk/royale-collection




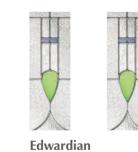





















Zinc or Brass Caming.

Lunna





















11

Monza

Andorra

Palma

Satin

Scotia

**Trieste** 



"A classic door style perfect for a beautiful entrance"

### Victoria

Victoria Half Glaze (with Satin Glass)



### **★INDICATIVE U-VALUE**

Victoria Solid: 0.98 Victoria: 1.00 Victoria Half Glaze: 1.30

Indicative U-Value depends on specification, see page 55.







Victoria

White

Victoria Half Glaze

Red



Rosewood

### Choose your colour & glass style

Visit door-designer.co.uk/royale-collection

Aspen











Monza

Palma





Edwardian



Satin

Zinc or Brass Caming.



Scotia



**Trieste** 





Lunna






13



"Characterised by sleek lines and a flush beaded finish, rather than a traditional projected cassette."

## nxt-gen Faldo

nxt-gen Faldo (with Satin Glass)



**★INDICATIVE U-VALUE** nxt-gen Faldo: 1.2 Indicative U-Value depends on specification, see page 55. Only available in White, Distinction Anthracite Grey 14 or Bespoke colour options.












Choose your colour & glass style Visit door-designer.co.uk/royale-collection

**Colour palette on page 53** 



**Distinction Buckingham** 

**Aspen** 



**Edwardian** 



Kara **Brass Caming.** 



Monza



Palma



"Espiche gives a vintage look without compromising on modern design features"

## Espiche

Espiche (with Satin Glass)



**★INDICATIVE U-VALUE** 

Espiche: 1.00

Indicative U-Value depends on specification, see page 55.











Choose your colour & glass style

Colour palette on page 53

Visit door-designer.co.uk/royale-collection

Aspen

Satin



Andorra


Palma

White









Kara Zinc or Brass Caming.

Lunna

Monza







**Trieste** 

Scotia



"The diamond gives a sophisticated touch to a traditional door style"

### Balaia

**Balaia** (with Satin Glass)



**★INDICATIVE U-VALUE** 

**Balaia: 0.96** 

Indicative U-Value depends on specification, see page 55.





Andorra









**Colour palette on page 53** 

### Choose your colour & glass style


Visit door-designer.co.uk/royale-collection

Aspen



Kara Zinc or Brass Caming.

Lunna



Edwardian



"Where peace and privacy are paramount"

### Santo Antonio

Santo Antonio (with Satin Glass)



San Antonio: 0.95

Indicative U-Value depends on specification, see page 55.







Santo Antonio






### Choose your colour & glass style Visit door-designer.co.uk/royale-collection

Colour palette on page 53









Andorra

Aspen

**Trieste** 

Zinc or Brass Caming.

Lunna

**Palma** 











**Scotia** 

**DD-Stip** 

**DD-Cots** 



"The multiple diamonds give an elegant touch to a traditional door style"

## Oporto

**Oporto Centre (with Satin Glass)** 



**★INDICATIVE U-VALUE** 

Oporto: 1.10

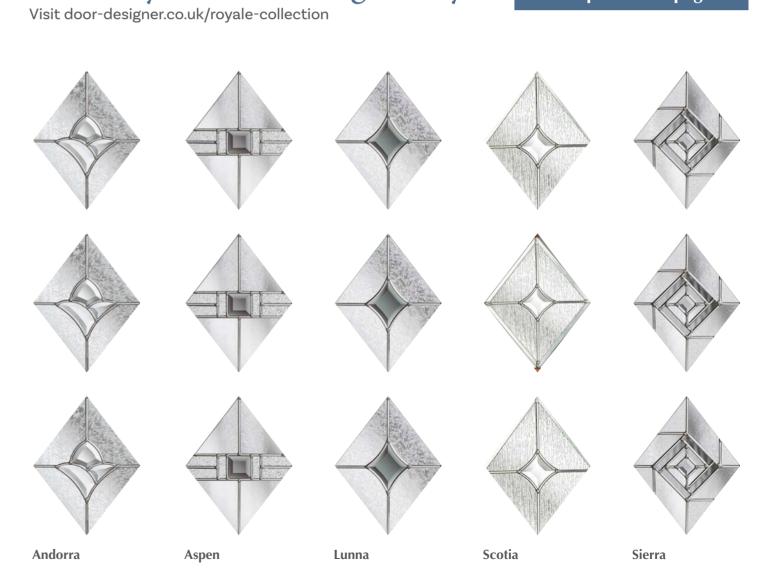
Indicative U-Value depends on specification, see page 55.





### Choose your colour & glass style

Colour palette on page 53





"A beautiful door that sits somewhere between traditional and contemporary"

### Lisboa

Lisboa (with Palma Glass)



**★INDICATIVE U-VALUE** 

Lisboa: 1.40


Indicative U-Value depends on specification, see page 55.





## Choose your colour & glass style Visit door-designer.co.uk/royale-collection

Colour palette on page 53









Kara Zinc

Monza

Palma

Satin



"The Tavira is a traditional door guaranteed to impress"

### Tavira

Tavira (with Clear Glass)



**★INDICATIVE U-VALUE** 

**Tavira: 1.20** 

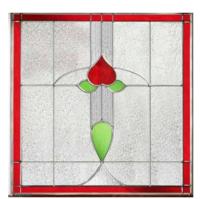
Indicative U-Value depends on specification, see page 55.






## Choose your colour & glass style Visit door-designer.co.uk/royale-collection





**Edwardian** 



Kara Zinc



Mini Blind\*



Clear



**DD-Cots** 



DD-Stip

 $<sup>^{\</sup>ast}$  Right hand mechanism only when viewed from the inside. Colours shown should be used for guidance only as the limitations in the printing process may mean that colours vary from those illustrated.



"Perfect for those who prefer complete peace, privacy and security from their home"

### Solid Doors



### **★INDICATIVE U-VALUE★**

Victoria, Pinhal: 0.98 Vila Sol: 0.96 Castro Martin, Benamor, Estoril: 0.91 Milenium, Ocean: 1.20



















Only available in White or

Bespoke colour options

Ocean



Only available in White or **Bespoke colour options** 

Only available in White or

Bespoke colour options



"A beautiful door that sits somewhere between traditional and contemporary"

### Monte Rei



Monte Rei: 1.10

Indicative U-Value depends on specification, see page 55.





Andorra

**Aspen** 










Choose your colour & glass style Visit door-designer.co.uk/royale-collection

Colour palette on page 53



Zinc or Brass Caming.





Monza

Satin





**Trieste** Satin



"Live life on the curve, modern glazing designs that go with the flow"

### **Palmares**

Palmares Left (with Satin Glass)



**★INDICATIVE U-VALUE** 

Palmares: 1.10

Indicative U-Value depends on specification, see page 55.



Palmares Left



Andorra

**Aspen** 

Palmares Left

Red



Rosewood



Distinction Anthracite Grey




Distinction Buckingham Grey

Colour palette on page 53

### Choose your colour & glass style

Visit door-designer.co.uk/royale-collection



Kara

Zinc or Brass

**Palma** 

Satin

**Trieste** 

Glacier

**Breeze** 



"A contemporary design to add a unique touch to any property"

## Salgados

Salgados Left (with Satin Glass)



Salgados: 1.10

Indicative U-Value depends on specification, see page 55.













## Choose your colour & glass style

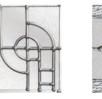
Visit door-designer.co.uk/royale-collection





























Colour palette on page 53




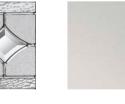
























Odessa







Andorra

Aspen

Bloom

Kara **Zinc or Brass** Caming.

**Palma** 

Satin

**Trieste** 

**35** 



"A simple contemporary door design that makes a big impression"

### Boavista

**Boavista Centre** (with Satin Glass)



**★INDICATIVE U-VALUE** 

Boavista: 1.20


Indicative U-Value depends on specification, see page 55.









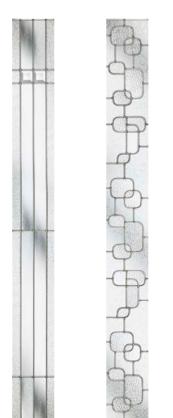




Choose your colour & glass style

Visit door-designer.co.uk/royale-collection

Colour palette on page 53




Canvas

Tahoe


**Radiant** 





Satin

**Prairie** 



Reflections

**Symphony** 

Linear



"For a bold and contemporary door choose the Laranjal"

## Laranjal

Laranjal (with Satin Glass)



Laranjal: 1.10


**Indicative U-Value depends** on specification, see page 55.











Choose your colour & glass style Visit door-designer.co.uk/royale-collection

Colour palette on page 53
































































**Andorra** 

Aspen

Echo

**Zinc or Brass** Caming.

Cubic

Palma

Satin

Trieste

**39** 



"The Morgado is a modern door guaranteed to impress"

## Morgado

Morgado (with Satin Glass)



Morgado: 1.00

Indicative U-Value depends on specification, see page 55.







Morgado Right

**Distinction Anthracite** 







Colza Yellow

### Choose your colour & glass style

Visit door-designer.co.uk/royale-collection















Green















**Palma** 







Andorra



Aspen



**Echo** 





Kara

Caming.









**Cubic** 

Zinc or Brass

Satin

**Trieste** 



"A door design for those who want to bring a touch of creative flair to their home"

### Alamos

Alamos (with Satin Glass)



**★INDICATIVE U-VALUE** 

**Alamos: 1.10** 

Indicative U-Value depends on specification, see page 55.












## Choose your colour & glass style Visit door-designer.co.uk/royale-collection

Colour palette on page 53





"A door design that gives the perfect balance of style and privacy"

### Silves

**Silves Right (with Satin Glass)** 



**Silves: 1.20** 

Indicative U-Value depends on specification, see page 55.














### Choose your colour & glass style

Visit door-designer.co.uk/royale-collection

**Colour palette on page 53** 



Lunna

Matrix





Monza



**Nevis** 

Satin



**Trieste** 

Satin



"Similar to the Boavista, this door design adds an extra finishing touch with a grooved design"

### Gramacho

Gramacho Right (with Satin Glass)



**★INDICATIVE U-VALUE** 

Gramacho: 1.20

Indicative U-Value depends on specification, see page 55.








**Gramacho Left** 






## Choose your colour & glass style

**Colour palette on page 53** 

Reflections

Visit door-designer.co.uk/royale-collection



Satin

**Prairie** 

Handle must be on opposite side to glass.

**Canvas** 

**Radiant** 

Symphony

Linear

**Tahoe** 



"A unique design that creates real wow factor"

### Pinta

**Pinta (with Satin Glass)** 



Pinta: 1.00

Indicative U-Value depends on specification, see page 55.







Pinta Left

**Ultramarine Blue** 



**Distinction Grey** 



Pinta Right

White



Pinta Left

**Distinction Chartwell** 

### Choose your colour & glass style

Visit door-designer.co.uk/royale-collection

**Colour palette on page 53** 

























**Palma** 









Andorra



Aspen



Kara

Caming.

Zinc or Brass



Lunna









Sierra

Satin



"Similar to the Estoril, this door design adds a beautiful touch to a grooved design"

## Onyria





**★INDICATIVE U-VALUE** 

Onyria: 1.20

Indicative U-Value depends on specification, see page 55.







**Leaf Green** 


**Onyria Right** 

Distinction **Buckingham Grey** 

**Onyria Right Onyria Centre** Purple Violet

**Prairie** 

Reflections




**Duck Egg** 

Colour palette on page 53

### Choose your colour & glass style

Visit door-designer.co.uk/royale-collection



Handle must be on opposite side to glass.

**Canvas** 

**Radiant** 

Symphony

Linear

Satin

**Tahoe** 



### Colour



- The PVCu door outerframe is supplied in White as standard.
- A limited number of coloured door frames are available (please ask your installer for further details).
- The composite door slab and PVCu outerframes are made from different materials, we therefore cannot guarantee an exact colour match due to the difference in surface finishes.
- Colours shown should be used for guidance only as the limitations in the printing process, may mean that colours vary from those illustrated.

### Our standard colours



Gramacho, Lisboa, Pestana, Millenium, Ocean, Pinta, Onyria and Estoril: White or Bespoke. nxt-gen Faldo: White, Distinction Anthracite Grey or Bespoke.

Espiche, Balaia, Oporto, Santo Antonio & Benamor: Black, White, Gold Oak, Rosewood, Distinction Chartwell or Bespoke. White on internal side.

### **Bespoke Colours**



Our doors come with an exceptional 10 years surface warranty or 5 years for those colours denoted with an asterisk

Colours shown should be used for guidance only as the limitations in the printing process, may mean that colours vary from those illustrated.

### Hardware





Antique Black



Anthracite Grey

Gold



Black

Satin Silver





White

the









### Indicative U-Values

The indicative U-Values throughout our brochure are based on a specification including: Distinction Signature PVC edgebanded door leaf, 70x70mm PVC frame with steel reinforcement and a thermally broken aluminium threshold using non-Low E glass. Differences from this specification may affect the value considerably.

Please get in touch if you require further information.



### Heritage Lock



Available in PVD chrome, PVD brass and stainless finishes.

\*Minimum door width to accept the Heritage Lock is 870mm overall.







### Contemporary Lock

Make a statement with a modern bar handle. Available in a range of lengths, these handles complement the midpoint locking position of the Contemporary lock, and ooze style and quality with their stainless steel construction. In addition to looking great, these handles and the ease of operation are available fitted inside and out, or to the outside only.

When your door is in the closed position, always lift the handle set to engage the deadbolt and hooks. This will help with keeping your door aligned in the correct frame position and help to combat thermal movement.





In order to comply with your warranty and to prolong the life of the surface, a small amount of care and attention is needed. How often will depend on where you live. In a coastal or heavily industrialised area or near a main road, cleaning may need to be more often.

We recommend that you only use warm soapy water (washing up liquid is suitable) with a lint free cloth and wipe dry with a soft clean cloth for the door's surface, as well as a little lubrication for operational parts; lock, hinges. Please refer to our 'Operation, Cleaning and Maintenance' instructions on our Website.

#### Please do not...

- Use abrasive cleaners or scouring pads
- · Use pressure washers or steam cleaners
- · Apply any type of bleach or solvent
- · Apply any adhesives of any type or tack
- · Have any contact with any sharp objects



The content of this document, photographic reproduction and technical details remain the sole property of MB Frames. Limited, all rights reserved. It cannot be reproduced, in whole or in part, without explicit permission. We reserve the right to change products illustrated within this brochure without prior consent. Terms and conditions of sale apply, a copy of which is available on request.

Door and glass colours shown in this brochure should be used for guidance only as the limitations in photographic and printing processes may mean that colours of products vary from those illustrated.

All doors are provided with white internal skins, as standard, although Gold Oak and Rose Wood are also available stained on both sides. Bespoke coloured doors can be painted on one or both sides.

All information in this publication is provided for guidance only and is given in good faith. Distinction Doors reserve the right to alter specifications without prior notice. Reproduction of this brochure in whole or part is strictly forbidden without prior written consent. All images are for illustration purposes only. Published by MB Frames Nov V005 2023.